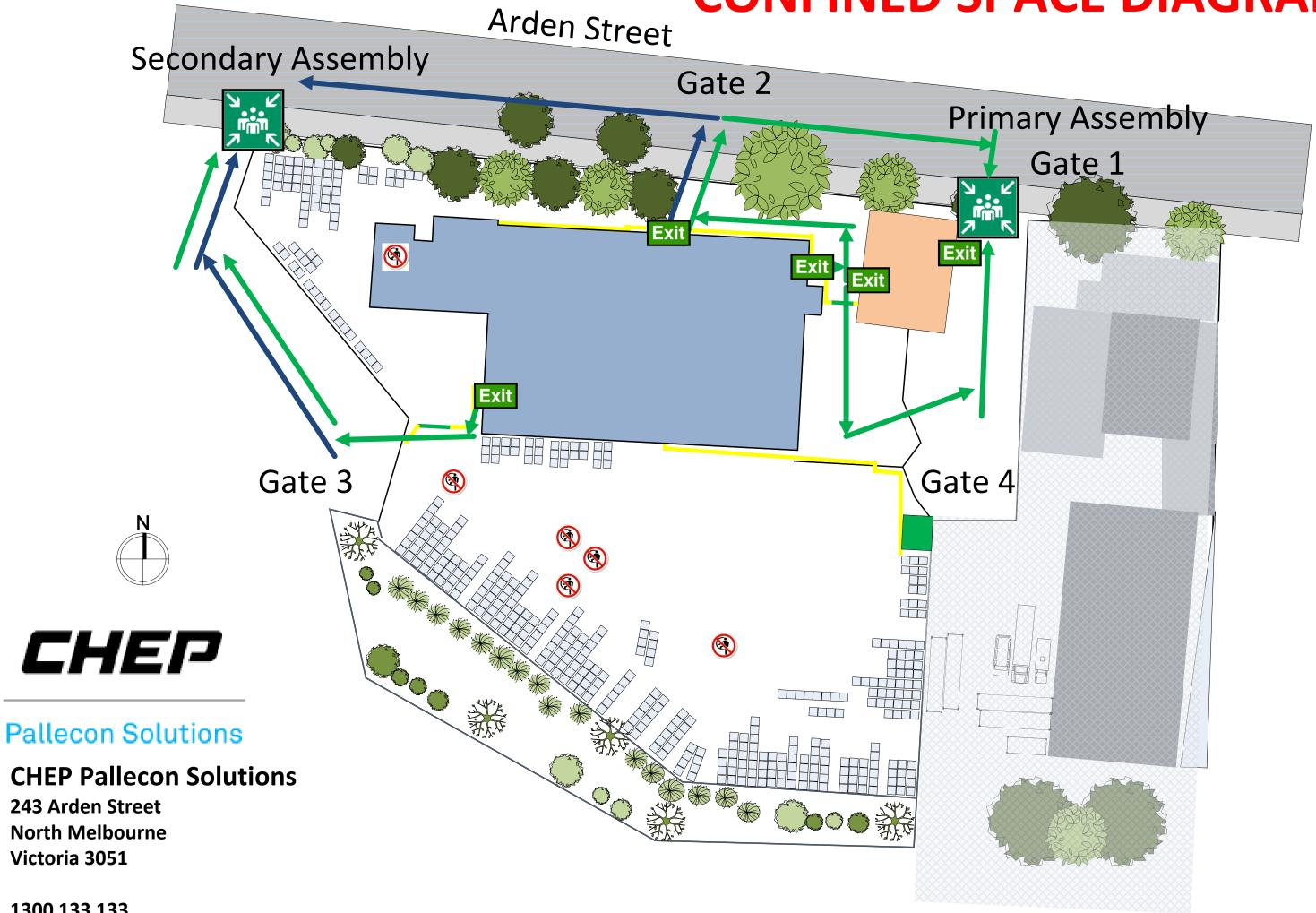
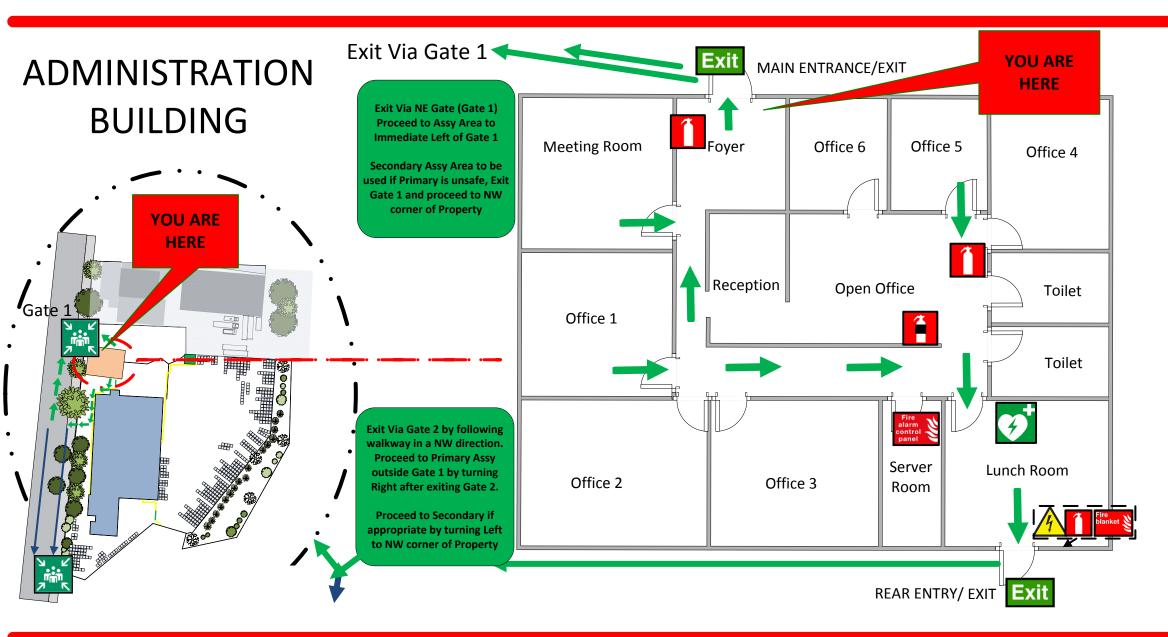


## **CONFINED SPACE DIAGRAM**









#### SITE LEGEND



CONTROL

BOOSTER



FIRST AID









#### Pallecon Solutions

#### **CHEP Pallecon Solutions**

243 Arden Street **North Melbourne** Victoria 3051

1300 133 133

DRAFTED 13/02/2017 EXPIRES 13/02/2020 **MUST BE REVIEWED ANNUALY** 



FIRE HYDRANT







ASSEMBLY AREA



FIRE BLANKET







**EVACUATION** 

#### **EVACUATION PROCEDURES**

- Leave Immediately using the nearest Safe Exit, Look for signs of danger and take care while doing so, Listen to and follow all instructions given by officers and wardens
- Move quickly, Stay low below Smoke but Do NOT Run
- Move towards and reach your designated Evacuation **Assembly Area**
- Report any incident, accident, observation or injury to Wardens and Officers especially if you are aware of anybody still inside
- Remain in the Evacuation Assembly Area until told you may leave by Fire Wardens or Emergency Officers



### **HOW TO USE A FIRE EXTINGUISHER**

**PULL THE PIN** Break seal and test the extinguisher

AIM AT THE BASE OF THE FIRE Make sure you have a means of escape

**SQUEEZE THE HANDLE** To operate the extinguisher and discharge the agent

**SWEEP FROM SIDE TO SIDE** Completely extinguish the fire







#### IN CASE OF FIRE

**REMOVE PEOPLE FROM IMMEDIATE DANGER** 

**ALERT NEARBY EMPLOYEES AND MEMBERS OF** THE PUBLIC TO EVACUATE THEN DIAL 000 **OPERATE MANUAL CALL POINT IF APPLICABLE** 

**CONFINE SMOKE & FIRE, CLOSE DOORS &** WINDOWS IF SAFE TO DO SO, STAY LOW UNDER **SMOKE** 

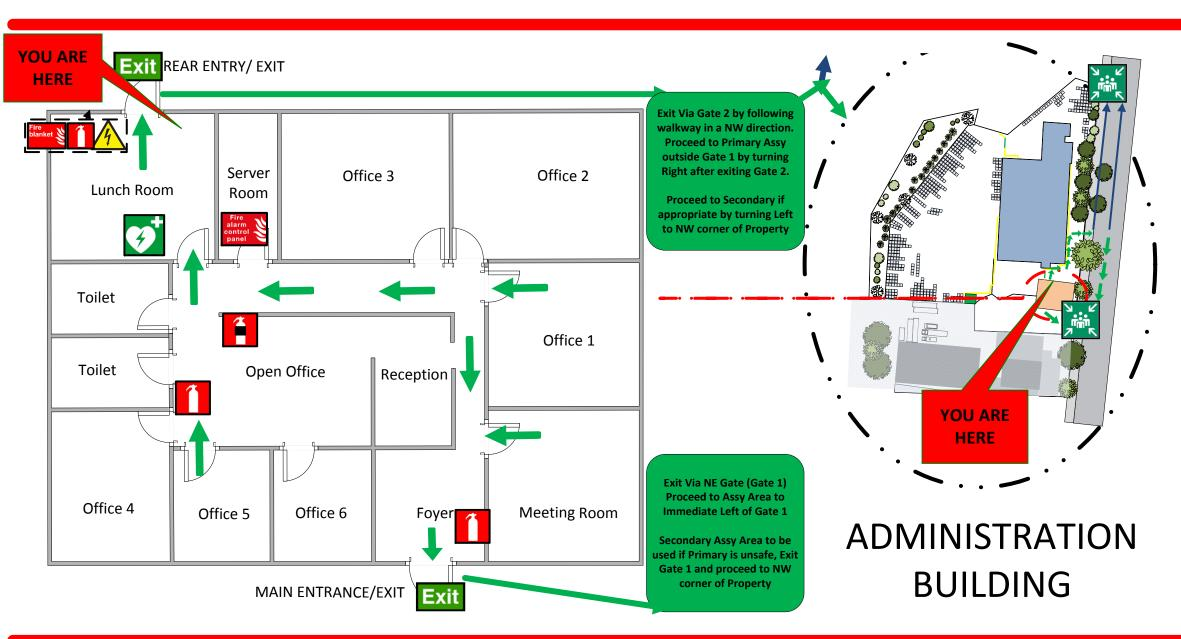
**EXTINGUISH AND CONTROL FIRE IF SAFE TO DO SO** 



**AUSTRALIA** FIRE PROTECTION **AFP GROUPS** 

1300 475 715







#### SITE LEGEND



CONTROL

BOOSTER







SPACE





#### Pallecon Solutions

#### **CHEP Pallecon Solutions**

243 Arden Street **North Melbourne** Victoria 3051

1300 133 133

DRAFTED 13/02/2017 EXPIRES 13/02/2020 **MUST BE REVIEWED ANNUALY** 



FIRE HYDRANT





ASSEMBLY AREA



FIRE BLANKET







**EVACUATION** 

#### **EVACUATION PROCEDURES**

- Leave Immediately using the nearest Safe Exit, Look for signs of danger and take care while doing so, Listen to and follow all instructions given by officers and wardens
- Move quickly, Stay low below Smoke but Do NOT Run
- Move towards and reach your designated Evacuation **Assembly Area**
- Report any incident, accident, observation or injury to Wardens and Officers especially if you are aware of anybody still inside
- Remain in the Evacuation Assembly Area until told you may leave by Fire Wardens or Emergency Officers



### **HOW TO USE A FIRE EXTINGUISHER**

**PULL THE PIN** Break seal and test the extinguisher

AIM AT THE BASE OF THE FIRE Make sure you have a means of escape

**SQUEEZE THE HANDLE** To operate the extinguisher and discharge the agent

**SWEEP FROM SIDE TO SIDE** Completely extinguish the fire







#### IN CASE OF FIRE

**REMOVE PEOPLE FROM IMMEDIATE DANGER** 

**ALERT NEARBY EMPLOYEES AND MEMBERS OF** THE PUBLIC TO EVACUATE THEN DIAL 000 **OPERATE MANUAL CALL POINT IF APPLICABLE** 

**CONFINE SMOKE & FIRE, CLOSE DOORS &** WINDOWS IF SAFE TO DO SO, STAY LOW UNDER SMOKE

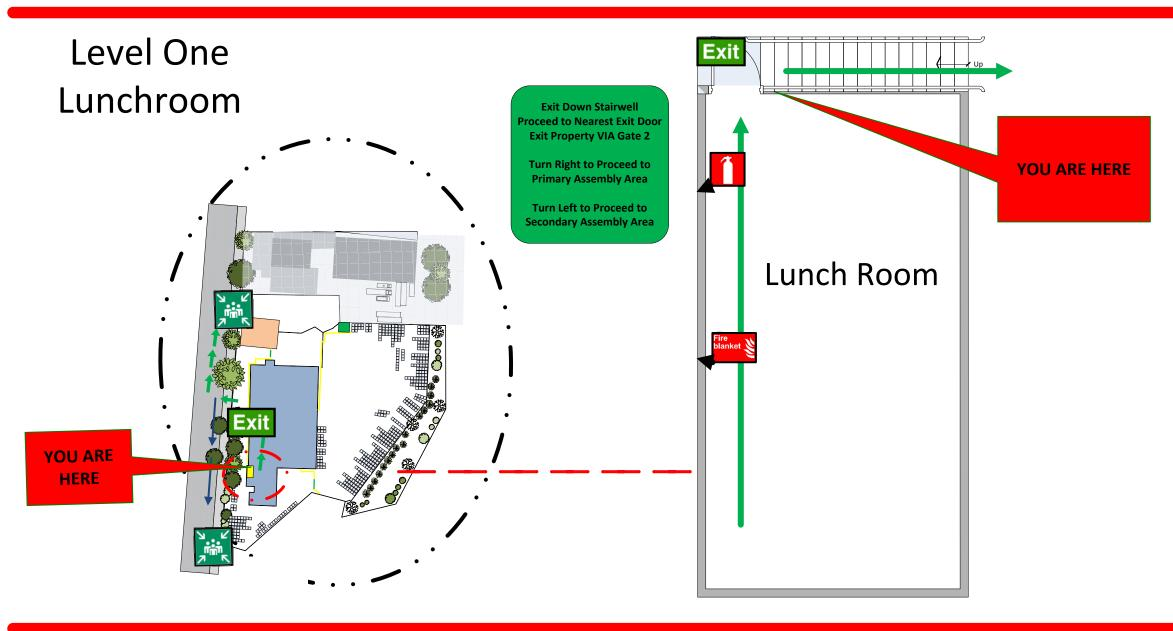
**EXTINGUISH AND CONTROL FIRE IF SAFE TO DO SO** 



**AUSTRALIA** FIRE PROTECTION **AFP GROUPS** 

1300 475 715







Pallecon Solutions

243 Arden Street

**North Melbourne** 

**MUST BE REVIEWED ANNUALY** 

Victoria 3051

**CHEP Pallecon Solutions** 



CONTROL

BOOSTER

FIRE HYDRANT





CONFINED

SPACE

#### **EVACUATION PROCEDURES**

SWITCH BOARD

COMPRESSED

- Leave Immediately using the nearest Safe Exit, Look for signs of danger and take care while doing so, Listen to and follow all instructions given by officers and wardens
- Move quickly, Stay low below Smoke but Do NOT Run
- Move towards and reach your designated Evacuation **Assembly Area**
- Report any incident, accident, observation or injury to Wardens and Officers especially if you are aware of anybody still inside
- Remain in the Evacuation Assembly Area until told you may leave by Fire Wardens or Emergency Officers



















**EXIT POINT** 





FIRE BLANKET



**EVACUATION** 





### **HOW TO USE A FIRE EXTINGUISHER**

**PULL THE PIN** Break seal and test the extinguisher

AIM AT THE BASE OF THE FIRE Make sure you have a means of escape

**SQUEEZE THE HANDLE** To operate the extinguisher and discharge the agent

**SWEEP FROM SIDE TO SIDE** Completely extinguish the fire



HAZARDOUS GOODS





#### **IN CASE OF FIRE**

REMOVE PEOPLE FROM IMMEDIATE DANGER

**ALERT NEARBY EMPLOYEES AND MEMBERS OF** THE PUBLIC TO EVACUATE THEN DIAL 000 **OPERATE MANUAL CALL POINT IF APPLICABLE** 

**CONFINE SMOKE & FIRE, CLOSE DOORS &** WINDOWS IF SAFE TO DO SO, STAY LOW UNDER SMOKE

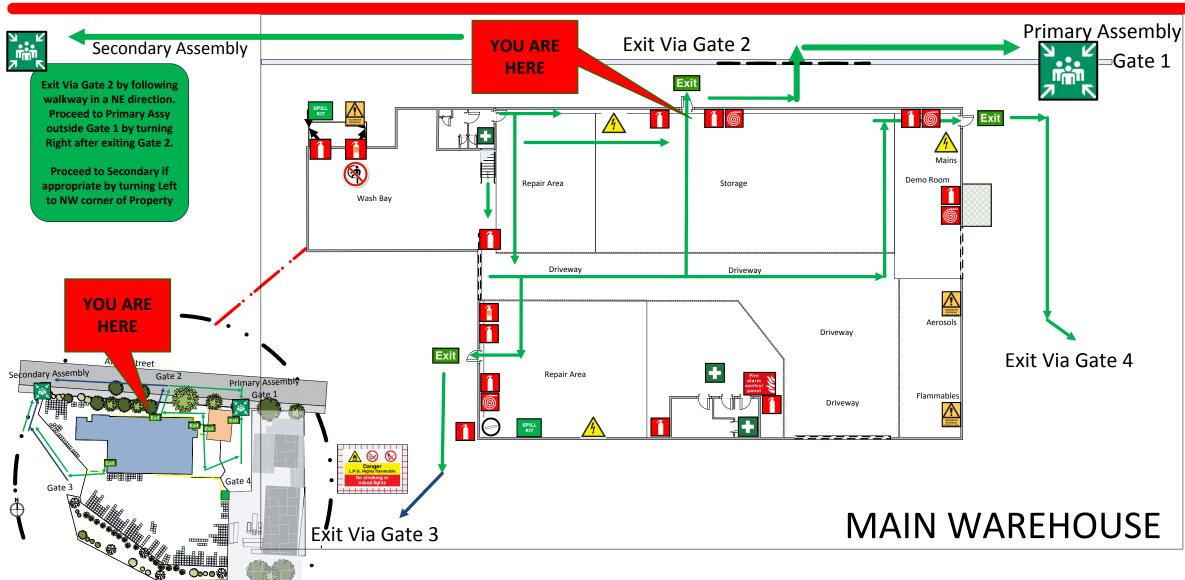
**EXTINGUISH AND CONTROL FIRE IF SAFE TO DO SO** 



**AUSTRALIA** FIRE PROTECTION **AFP GROUPS** 

1300 475 715









CONTROL PANEL



FIRST AID



**Assembly Area** 

anybody still inside







## IN CASE OF FIRE

**REMOVE PEOPLE FROM IMMEDIATE DANGER** 

**ALERT NEARBY EMPLOYEES AND MEMBERS OF** THE PUBLIC TO EVACUATE THEN DIAL 000 **OPERATE MANUAL CALL POINT IF APPLICABLE** 

**CONFINE SMOKE & FIRE, CLOSE DOORS &** WINDOWS IF SAFE TO DO SO, STAY LOW UNDER SMOKE

**EXTINGUISH AND CONTROL FIRE IF SAFE TO DO SO** 



**AUSTRALIA** FIRE PROTECTION **AFP GROUPS** 

1300 475 715

SITE LEGEND







BOOSTER

FIRE HYDRANT

FIRE HOSE







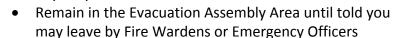












**EVACUATION PROCEDURES** 

Leave Immediately using the nearest Safe Exit, Look for

signs of danger and take care while doing so, Listen to

Move quickly, Stay low below Smoke but Do NOT Run

Move towards and reach your designated Evacuation

Report any incident, accident, observation or injury to

Wardens and Officers especially if you are aware of

and follow all instructions given by officers and wardens

## Pallecon Solutions

#### **CHEP Pallecon Solutions**

243 Arden Street **North Melbourne** Victoria 3051

1300 133 133

DRAFTED 13/02/2017 EXPIRES 13/02/2020 **MUST BE REVIEWED ANNUALY** 

FIRE BLANKET







### **HOW TO USE A FIRE EXTINGUISHER**

**PULL THE PIN** Break seal and test the extinguisher

AIM AT THE BASE OF THE FIRE Make sure you have a means of escape

**SQUEEZE THE HANDLE** To operate the extinguisher and discharge the agent

**SWEEP FROM SIDE TO SIDE** Completely extinguish the fire









### CHEP

Pallecon Solutions

**CHEP Pallecon Solutions** 243 Arden Street **North Melbourne** Victoria 3051

1300 133 133

DRAFTED 13/02/2017 EXPIRES 13/02/2020 **MUST BE REVIEWED ANNUALY** 

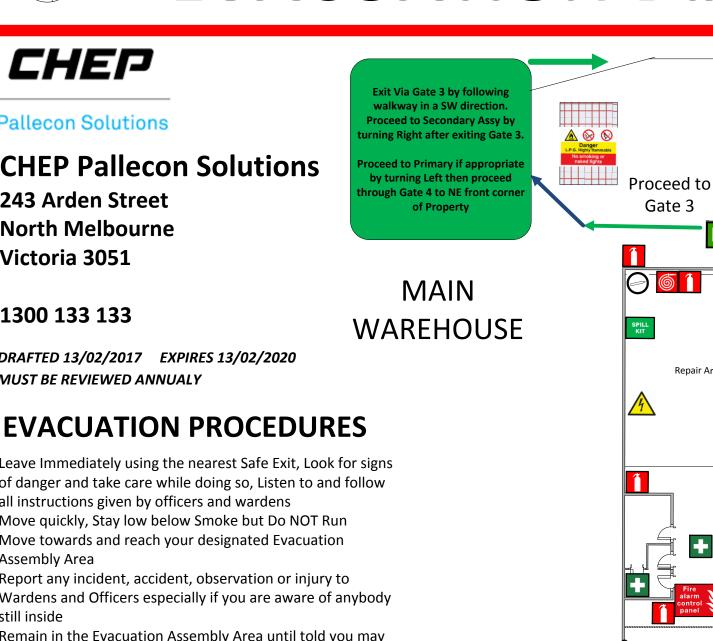
Leave Immediately using the nearest Safe Exit, Look for signs of danger and take care while doing so, Listen to and follow all instructions given by officers and wardens

Move quickly, Stay low below Smoke but Do NOT Run Move towards and reach your designated Evacuation **Assembly Area** 

Report any incident, accident, observation or injury to Wardens and Officers especially if you are aware of anybody still inside

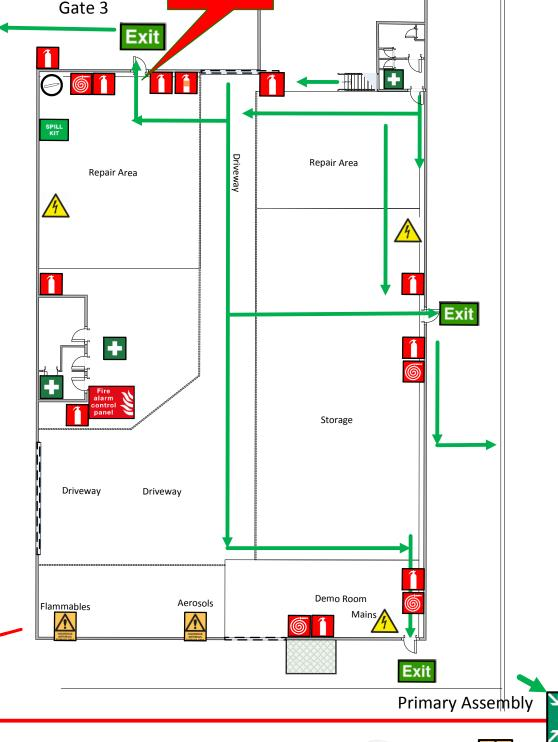
Remain in the Evacuation Assembly Area until told you may





HYDRANT

ASSEMBLY



**EXTINGUISHER** 

Secondary Assembly

Wash Bay

**YOU ARE** 

**HERE** 





### **HOW TO USE A FIRE EXTINGUISHER**

**PULL THE PIN** Break seal and test the extinguisher

AIM AT THE BASE OF THE FIRE Make sure you have a means of escape

**SQUEEZE THE HANDLE** To operate the extinguisher and discharge the agent

**SWEEP FROM SIDE TO SIDE** Completely extinguish the fire







#### IN CASE OF FIRE

**REMOVE PEOPLE FROM IMMEDIATE DANGER** 

**ALERT NEARBY EMPLOYEES AND MEMBERS OF** THE PUBLIC TO EVACUATE THEN DIAL 000 **OPERATE MANUAL CALL POINT IF APPLICABLE** 

**CONFINE SMOKE & FIRE, CLOSE DOORS &** WINDOWS IF SAFE TO DO SO, STAY LOW UNDER **SMOKE** 

**EXTINGUISH AND CONTROL FIRE IF SAFE TO DO SO** 



HAZARDOUS

GOODS

COMPRESSED

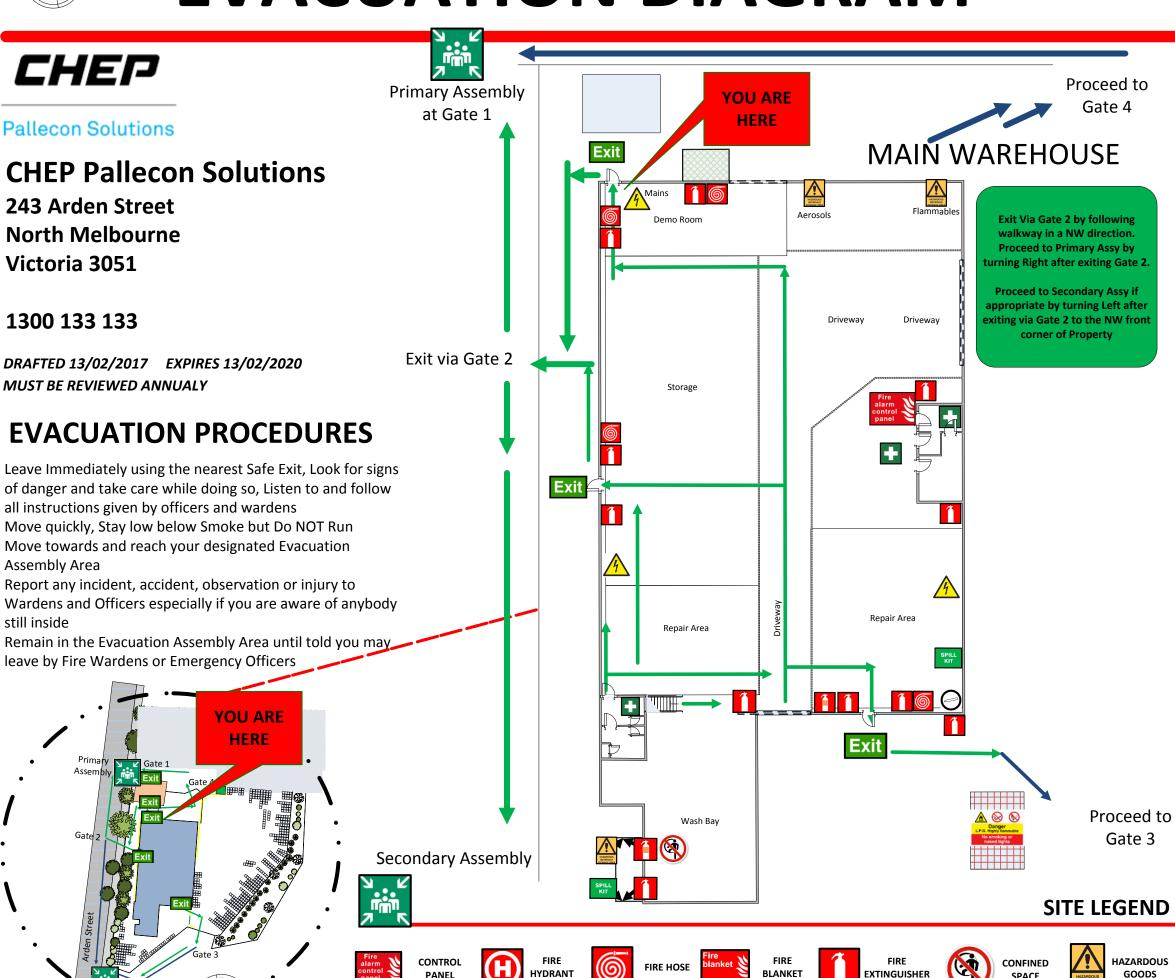
CONFINED

**EVACUATION** 

**AUSTRALIA** FIRE PROTECTION **AFP GROUPS** 

1300 475 715





ASSEMBLY



### **HOW TO USE A FIRE EXTINGUISHER**

**PULL THE PIN** Break seal and test the extinguisher

AIM AT THE BASE OF THE FIRE Make sure you have a means of escape

**SQUEEZE THE HANDLE** To operate the extinguisher and discharge the agent

**SWEEP FROM SIDE TO SIDE** Completely extinguish the fire



COMPRESSED

**EVACUATION** 





#### IN CASE OF FIRE

- **REMOVE PEOPLE FROM IMMEDIATE DANGER**
- **ALERT NEARBY EMPLOYEES AND MEMBERS OF** THE PUBLIC TO EVACUATE THEN DIAL 000 **OPERATE MANUAL CALL POINT IF APPLICABLE**
- **CONFINE SMOKE & FIRE, CLOSE DOORS &** WINDOWS IF SAFE TO DO SO, STAY LOW UNDER SMOKE
- **EXTINGUISH AND CONTROL FIRE IF SAFE TO DO SO**



FIRE PROTECTION **AFP GROUPS** 

1300 475 715